Benchmarking Gas Monetization: A Path Forward for Gas-to-Liquids

Gas-to-Liquids Technology Forum 2013 July 2013



Copyright © ADI Analytics LLC 2013. All rights reserved. No portion of this document may be used in any form by anyone without the written consent of ADI Analytics LLC.

Terms of use

Disclaimer

- ▶ We provide this document to help facilitate a conversation on industry issues.
- ▶ ADI Analytics LLC, the authors, or their affiliates and representatives do not make any warranty, express or implied, or assume any legal liability or responsibility for the accuracy, completeness, or usefulness of any contents of this document.
- Reference herein to any specific commercial product, process, or service by trade name, trademark, manufacturer, or otherwise does not necessarily constitute or imply its endorsement, recommendation, or favoring by ADI Analytics LLC, the authors, or their affiliates and representatives.
- ▶ By choosing to use the contents of this document, you do so at your own risk.
- ▶ ADI Analytics LLC and its affiliates and representatives are not responsible for any damage, whether physical, electronic, financial or otherwise that may result from the use of this document and its contents.

Usage Rights

- ➤ This document and its contents should not be reproduced, disclosed, or distributed – in part or its entirely – without the express prior written consent of ADI Analytics LLC.
- This document is intended for individual use and not for use in corporate documents or communications.
- ▶ This document is not to be shared on websites or blogs or through other media channels.
- ▶ If you are interested in licensing this material, please write to info@adianalytics.com.



Outline

▶ Path Forward for Gas-to-Liquids

▶ About ADI Analytics



The rapid development of unconventional resources in North America is driving up natural gas supply

North American Shale Gas Basins



Source: U.S. Energy Information Administration based on data from various published studies. Canada and Mexico plays from ARI Updated: May 9, 2011

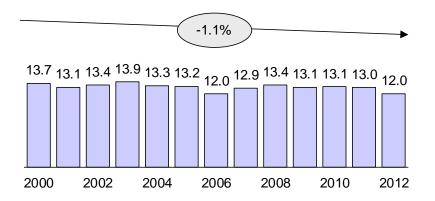
U.S. Natural Gas Supply (Billion Cubic Feet Per Day) 81.6 72.9 58.4 52.5 2000 2010 2020p 2030p Shale Gas Other

Source: U.S. Department of Energy; EIA Annual Energy Outlook 2013

However, North American demand for gas is stagnant or even declining, with use for power being the sole bright spot

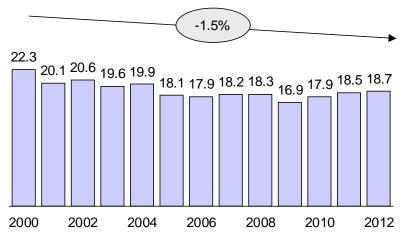
Residential Natural Gas Demand

(Billion Cubic Feet Per Day)



Industrial Natural Gas Demand

(Billion Cubic Feet Per Day)

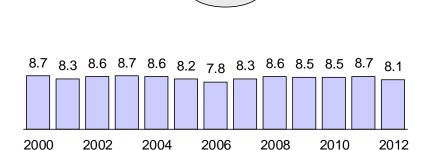


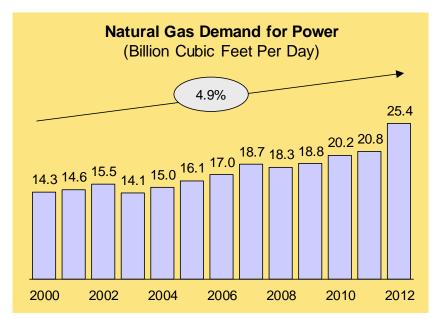
Source: EIA Annual Energy Outlook, 2013

Commercial Natural Gas Demand

(Billion Cubic Feet Per Day)

-0.6%



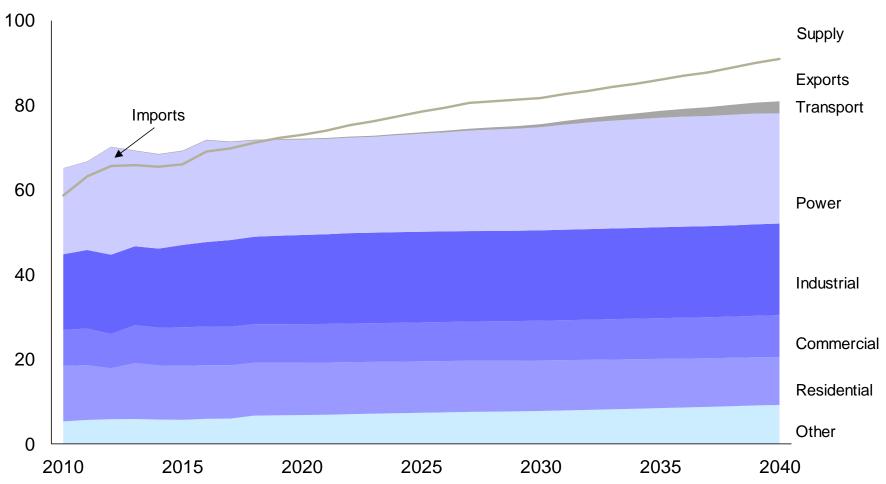




Consequently, projected supply is expected to outstrip business-as-usual demand for natural gas

U.S. Natural Gas Demand Scenarios

(Billion Cubic Feet Per Day)

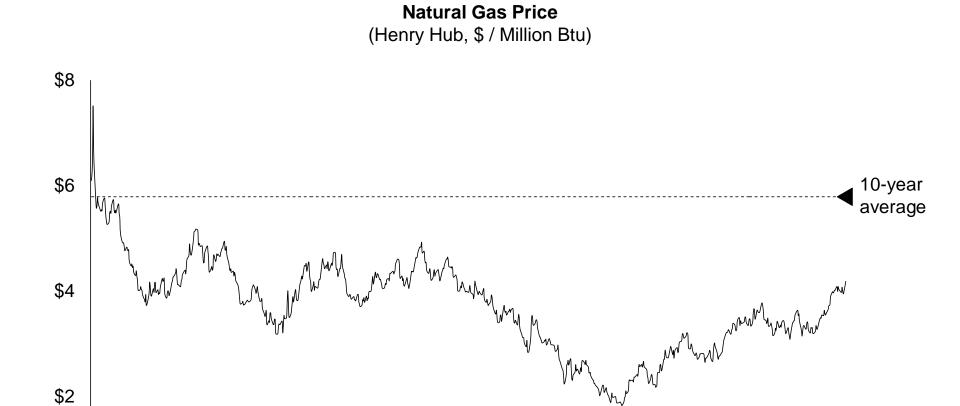


6

Source: EIA Annual Energy Outlook, 2013



As a result, natural gas prices have declined recently and ...



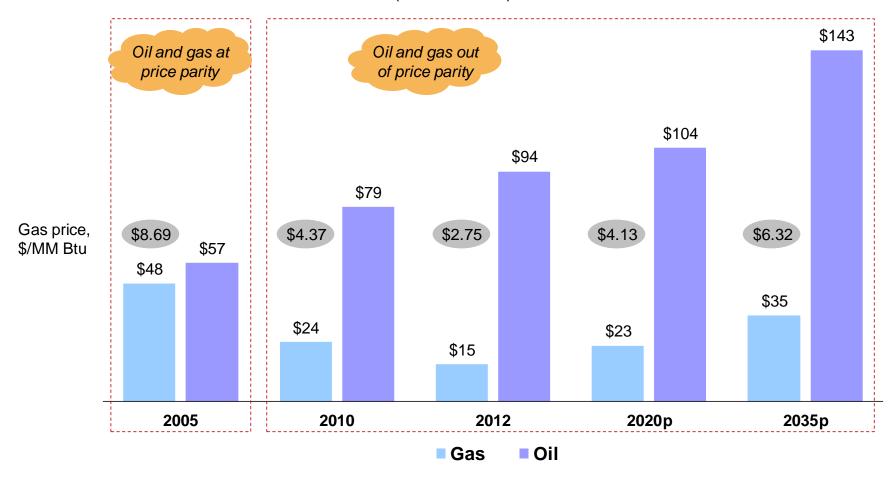
2010 2011 2012 2013 Source: EIA

\$0

... Altered oil-gas price parity spurring interest in gas monetization

U.S. Natural Gas and Oil Prices

(U.S. \$ / BOE)

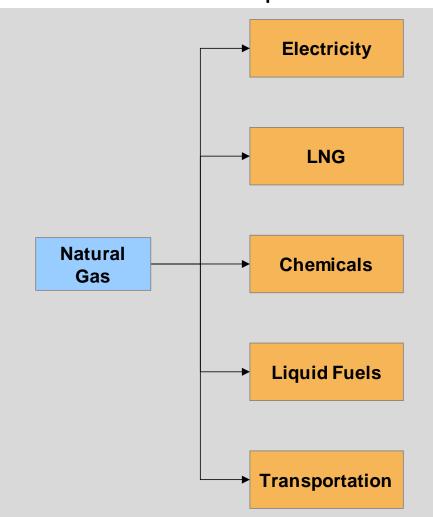


Source: EIA Annual Energy Outlook, 2013

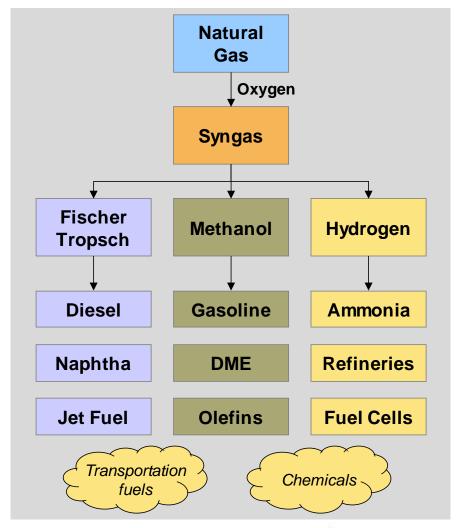


ADI Analytics has benchmarked a number of options and processes to utilize, convert, and monetize natural gas

Gas Utilization Options



Gas Conversion Processes



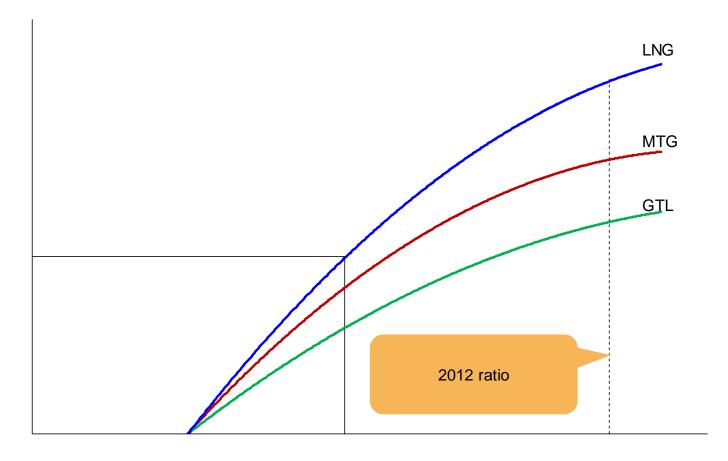


In North America, LNG export projects offer very attractive returns followed by MTG and GTL projects

Gas Monetization IRRs Vs. Oil/Gas Price Ratio

(U.S. Gulf Coast, 35% Taxes, No Debt)

IRR



Oil / Gas Price Ratio, barrel / MM Btu basis



Key takeaways

1

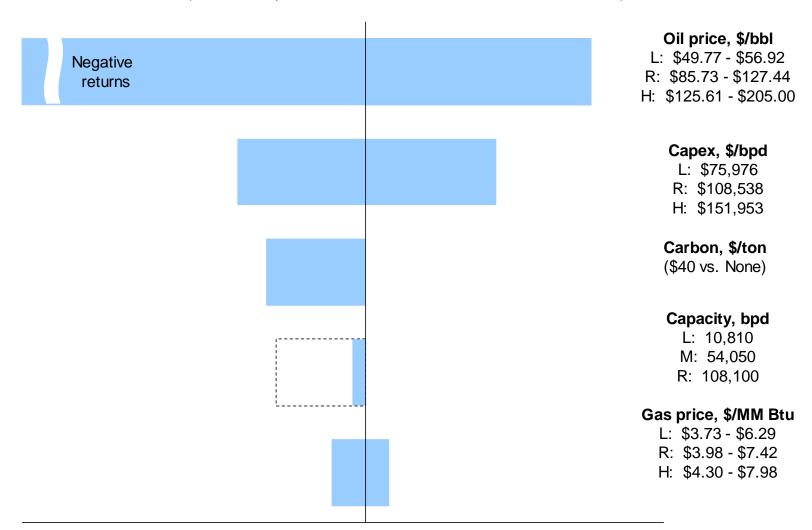
Conventional, large-scale GTL projects in North America will find it difficult to compete with LNG export projects on the basis of economic returns



Capex is the primary controllable variable for GTL returns

IRR Variations for USGC GTL Plant

(108,100 bpd, Reference Case, 35% Taxes, No Debt)

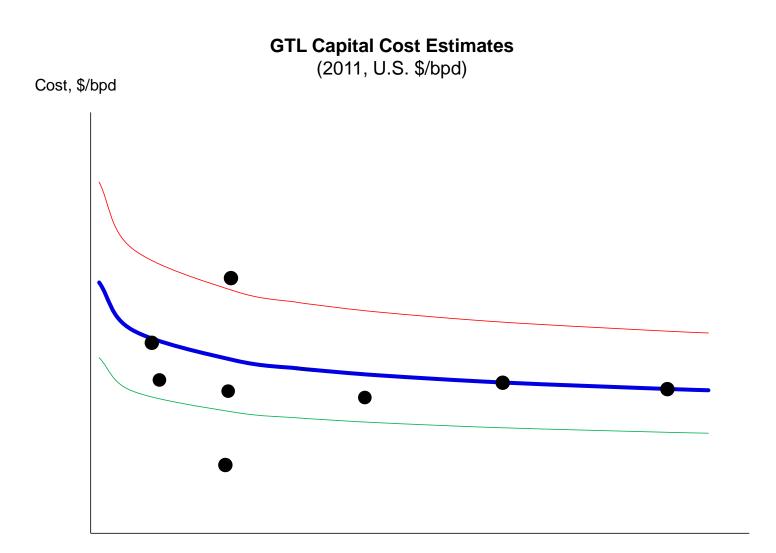


12

Source: ADI Analytics Research



Capital costs of traditional, large-scale GTC projects follow the typical economies-of-scale power laws and ...



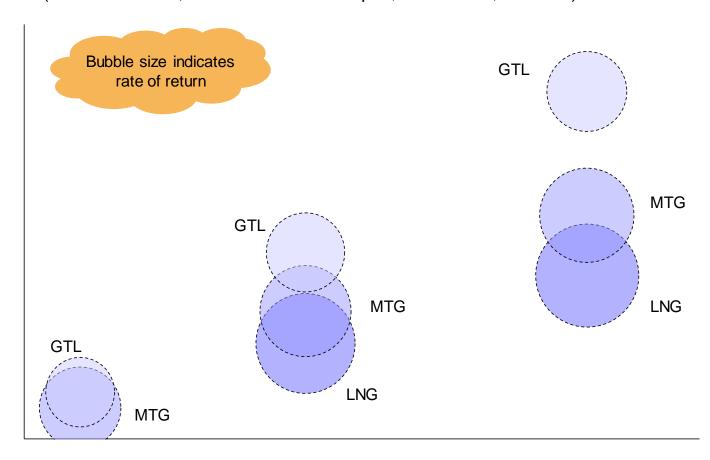


... GTL projects have the highest capital costs relative to LNG and MTG projects to monetize a given volume of gas

Volume of Gas Monetized Vs. Capex and Return

(U.S. Gulf Coast, Reference Price / Capex, 35% Taxes, No Debt)

Capex, \$ billion



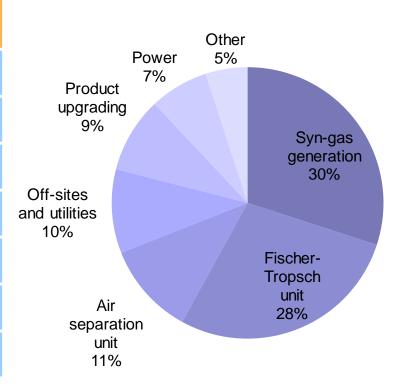
Volume of gas monetized, billion cubic feet per day



Syn-gas generation followed by Fischer-Tropsch units account for a major portion of GTL capital costs

GTL Plant Capital Cost Breakdown

Component	Base Case	Range
Air separation unit	11%	10-12%
Syn-gas generation	30%	22-38%
Fischer-Tropsch unit	28%	24-38%
Product upgrading	9%	8-11%
Power	7%	7-8%
Off-sites and utilities	10%	9-11%
Other	5%	3-8%



Source: ADI Analytics Research

Key takeaways

Conventional, large-scale GTL projects in North America will find it difficult to compete with LNG export projects on the basis of economic returns

High capital costs significantly impact economic returns and innovations that cut costs especially that of syn-gas generation will be important breakthroughs



Even so, ADI Analytics believes that GTL can be competitive in many cases by combining various ideas and ...

Commercial structures	 Integrated projects Cross-owned joint ventures Contracts with upside sharing Ownership by all stakeholders 	Lowers hurdle rate 1% - 5%
Capital cost efficiency	 Small projects Modular plants Disciplined EPC Brownfield / co-location / poly-production 	Reduces capex 5% - 20%
Operating cost reduction	 Brownfield / co-located / poly-production 	Reduces opex 5% - 20%
Other drivers	 Portfolio development Stranded gas monetization Technology / competency access 	Lowers hurdle rate 1% - 5%

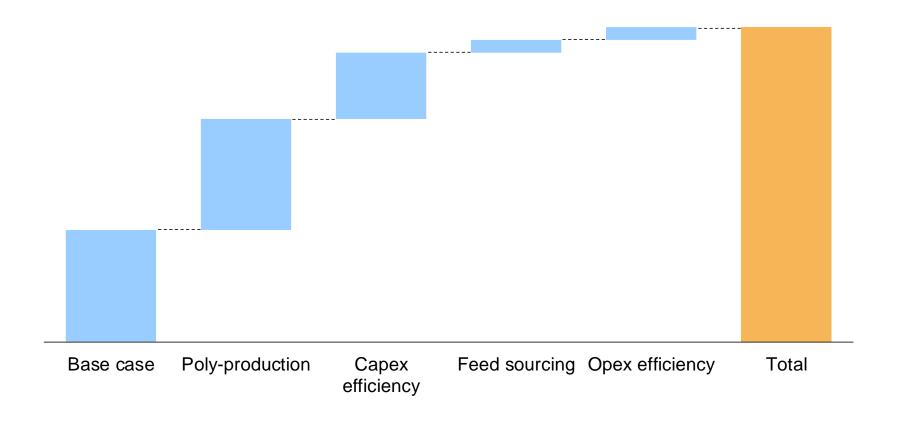
17



... Offer compelling economic returns to many, if not all, investors

Potential Improvements in IRRs of Small-Scale GTL Projects

(Internal Rates of Return, U.S. Gulf Coast, 10,810 bpd)



Source: ADI Analytics Research



Key takeaways

Conventional, large-scale GTL projects in North America will find it difficult to compete with LNG export projects on the basis of economic returns

High capital costs significantly impact economic returns and innovations that cut costs especially that of syn-gas generation will be important breakthroughs

Even so, there most likely are opportunities to build economically meaningful smaller-scale GTL projects by thinking differently and creatively



Outline

▶ Path Forward for Gas-to-Liquids

▶ About ADI Analytics



ADI Analytics is a boutique consulting firm serving energy and chemical companies with passion, rigor, and expertise





Our value proposition – deep expertise, proprietary analytics, and cost-effective rates – is designed to help clients succeed



Bring frontline industry expertise



Lead with content, data, and analytics



Deliver value with **cost-effective rates**



Fortune 500 and mid-sized companies, start-ups, investors, and governments have hired us to shape decisions globally





















































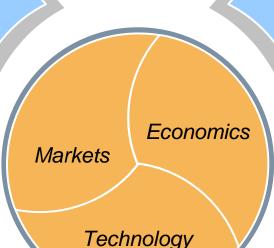
ADI Analytics offers a variety of consulting services to help clients with issues in markets, economics, and technology

Grow businesses

- Market research
- Strategic planning
- Investment analysis
- Opportunity assessment
- Competitive benchmarking

Address uncertainty

- Market and price forecasts
- ▶ Technology assessment
- Regulatory analysis
- Scenario planning
- Risk assessment



Optimize operations

- Vendor evaluation
- Cost benchmarking
- ▶ Technology scale-up
- Capital project support
- Operational improvement

Strengthen functions

- ▶ Innovation / R&D strategy
- Communications design
- Organizational planning
- Sustainability audit
- Process design

ADI Analytics

In five years, ADI Analytics has served ~40 clients through 100+ engagements in energy and chemicals across the world

OILFIELD SERVICES

- Forecasted OCTG pricing for vendor
- Evaluated new drilling tech for US DOE
- Sized "green" drilling fluids for OFS player
- Sized oil spill market for new tech start-up
- Led oilfield tanks due diligence for PE firm
- Surveyed sourcing trends for proppant firm

UPSTREAM / E&P

- Listed ops excellence ideas for NOC
- Audited upgrader for oil sands producer
- Sized Australian CBM for new EOR firm
- Created investment thesis for Asian firm
- Designed R&D strategy for oil / gas major
- Planned CSR / HSE / GA strategy for E&P

MIDSTREAM / LNG / GAS MONETIZATION

- Reviewed floating LNG tech for NOC
- Benchmarked large / small GTL for VC
- Sized pipeline coatings market for VC firm
- Analyzed gas monetization plans for major
- Ranked 15 NA LNG projects for Japan firm
- Forecasted Asian LNG demand for licensor

SHALE GAS / TIGHT OIL / UNCONVENTIONAL RESOURCES

- Sized waste disposal strategies in shale basins for E&P firm
- Estimated economic benefits of shale gas for a state agency
- Analyzed resource and players in Argentina shale for investor
- Analyzed resource and players in US shale basins for investors
- Designed fit-for-purpose operational model for new shale gas BU
- ▶ Conducted scenario planning on fracking regulations for E&P firm
- Developed shale gas JV plan and identified partners for Asian E&P
- ▶ Identified operational and innovation gaps in Marcellus shale for PE

DOWNSTREAM / FUELS / REFINING

- Led licensor selection plan for refiner
- Valued 20 refineries for Asian investor
- Forecasted fuel regulations for licensor
- Sized catalyst market for chemical major
- Analyzed sustainability indices for refiner
- Reviewed asphalt / bitumen trends for user

BIOFUELS / ALTERNATIVE ENERGY

- Optimized ethanol blending for refiner
- Estimated LCAs of biofuels for start-up
- Benchmarked power trains for automaker
- Framed bio-oil pricing strategy for start-up
- Assessed LNG as diesel substitute for VC
- Benchmarked 20 biofuel techs for oil major

CHEMICALS / MATERIALS

- ▶ Forecasted butadiene supply for lube firm
- Screened C4-5 investments for Asian firm
- Estimated NGL supply for Canadian major
- Studied carbon black market for tire maker
- Identified white spaces in sulfur for US firm
- ▶ Modeled ammonia/methanol IRRs for NOC

COAL / MINING

- Valued Australian mine for coal major
- Assessed coal monetization for EPC firm
- ▶ Led ops improvement for Asian coal miner
- Studied polygeneration with IGCC for DOE
- Sized Asian met coal demand for US miner
- Evaluated rare earth substitutes for VC firm

POWER / ELECTRICITY

- Assessed 6 CCS techs for coal fleet owner
- Profiled demand response market for utility
- Benchmarked energy storage techs for VC
- Analyzed smart grid standard for India govt
- Modeled coal / gas economics for end user
- Forecasted gas demand for power for NOC

RENEWABLE POWER / CLEANTECH

- Benchmarked battery techs for PE firm
- Assessed green building techs for NIST
- Sized US offshore wind market for EPC
- Developed India strategy for solar player
- Studied geothermal supply chain for DOE
- Modeled LCOE of all renewables for DOE

ADI Analytics
ENERGY INSIGHT AND CONSULTING

In addition, ADI Analytics offers insightful multi-client studies and advisories to help clients accelerate decision making

Gas Monetization Advisory Service

Focus Areas

- Gas supply
- Gas demand
- Worldwide LNG
- Power / electricity
- ► Fuels (GTL, MTG)
- Methanol / chemicals
- ▶ Transport (CNG/LNG)
- ▶ Oil / gas price relationship

Deliverables

- Monthly briefs
- Quarterly calls
- Annual summary
- Data spreadsheets

Key Analytics

- Technology appraisals
- Project profiles, returns
- ▶ Costs, economics, IRRs
- Supply, demand, pricing
- ▶ Competitive landscapes
- ▶ Risk analysis / mitigation
- Review of firm strategies
- Regulatory / policy watch
- Access to expert team
- Subscriber workshops

Download Prospectus

Our Products Offer Actionable Benefits

- Enable focus on decision making
- Provide an independent, expert viewpoint
- Based on a rigorous, fact-based methodology
- Delivered quickly, cheaply, and collaboratively



Refueling North America with LNG

Spring 2013

Prospectus



Assessing Opportunities in Bio-Based Chemicals

Spring 2013

Prospectus



Benchmarking shale gas monetization options Spring 2012



Innovation needs in Marcellus shale Fall 2011



Economics of carbon conversion and utilization Fall 2010



Supply outlook for advanced biofuels
Spring 2010



Strategic overview of geothermal energy Fall 2010



Finally, our flexible on-demand "small project" services help clients quickly fill gaps by leveraging our databases and...

Cost Analytics

Capex and opex for various technologies

Feed / product price forecasts and history

Customized cost and process models

Typically 1 - 2 days

Tech Analytics

Technology maturity and value appraisals

IP due diligence and competitive position

Innovation needs and tech road maps

3 - 5 days

Policy Analytics

Issue, regulatory, legislative tracking

Rule, bill, and ANPR impact analysis

Advocacy briefings and white papers

3 - 5 days

Workshop

Quarterly workshop service for execs to brainstorm strategic energy issues

Custom classroom and online training

1/2 - 2 days

Select examples from our wide coverage of oil, gas, chemicals, coal, power, and renewables

- Biofuels
- Batteries
- Crack spreads
- ▶ Ethane crackers
- ▶ LNG, GTL, MTG
- ▶ E&P / F&D costs

- Fuel cells
- Gasification
- Water treatment
- ▶ Modular nuclear
- ▶ Geothermal EGS
- ▶ Biomass pyrolysis

- Economic impacts of fuel regulations
- Review of fracking regulations
- Renewable Portfolio Standards review
- NSPS coal impacts

- Biofuels
- Shale gas
- Carbon trading
- Gas monetization
- ▶ Renewable power
- Geothermal energy



...The ADI Analytics team's blue-chip credentials and creative thought leadership on energy and chemical industry issues

E&P / SHALE GAS / **UNCONVENTIONALS**

LNG / GTL / **GAS MONETIZATION**

RENEWABLES / ALTERNATIVE ENERGY

FUELS / REFINING / **CHEMICALS**

Global unconventional resources

January 2013 Keynote Speech

Benchmarking GTL and LNG technologies

October 2012 **Invited Speaker**

How hot is geothermal power

October 2010 Guest Speaker

New opportunities in refining and chemicals

March 2013 Conference Paper

Innovation needs in the shale gas sector

December 2011 Keynote Speech

Business models for floating LNG

September 2012 Keynote Speech

Strategic outlook of renewable energy

June 2012 Conference Paper

Refining Impacts of Unconventional Oil

March 2013 Panel Session

Shale gas and coal linkages

November 2012 Panel Speaker

Outlook for unconventional LNG

January 2012 Panel Leadership

Toward affordable renewable energy

October 2011 Conference Paper

Advanced biofuels supply outlook

March 2011 Keynote Speech

Why India is not in play for Big Oil

January 2010 Newspaper Op-Ed

Monetizing value from shale gas resources

September 2012 Keynote Speech

Nuclear power: Charged up again

February 2011 Newspaper Op-Ed

Economics of fuel regulations

March 2011 Conference Paper

MEDIA CITATIONS AND INDUSTRY RECOGNITION

































14511 Old Katy Road Suite 374 Houston, Texas 77079 +1.832.768.8806 info@adi-analytics.com www.adi-analytics.com